


Double Pole, Electrically Held, 2 Amps and Less (Continued)

Crystal-Can Relays Type 3SAE (2PDT) Type 3SAC (2PDT)

Product Facts

- Small lightweight crystal-can type
- 0.25 cubic inch, 0.60 ounces
- Power or low-level switching
- 20G to 2000 Hz vibration capability



The TE Connectivity line of crystal-can relays is backed by years of experience and millions of relays operating in the field.

Electrical Characteristics Contact Ratings —

DC resistive — 2 amps at 28 volts DC inductive — 1 amp at 28 volts, L/R < .025 Low-level — 50 μ A at 50 mV Peak AC or DC AC resistive — 1.0 amp at 115 volts, case not grounded AC resistive — 0.25 amps at 115 volts, case grounded

Contact Resistance —

0.050 ohms max. initial; 0.100 ohms max. after life test **Life** — 100,000 operations at rated

load; 1,000,000 at low-level

Operating Characteristics

Operate Time — 6 ms max.

Release Time — 5 ms max. **Contact Bounce** — 2.5 ms

Dielectric Strength —

1,000 volts rms at sea level; 700 volts rms across contact gaps; 350 volts rms at 70,000 feet

Insulation Resistance -

1,000 megohm min. except coil to case 500 min. at 125°C

Environmental Characteristics

Vibration — Depends upon mounting forms

Shock — 50 G at 11 ms

Temperature — -65°C to +125°C

See page 1-46 for Mounting Forms, Terminals and Circuit Diagrams.

Coil Table (All Values DC)* Type 3SAE 330 mW Sensitivity: (Code 1)

| | Voltage Calibrated, CODE: 5 | | | | | |
|------------------------|-----------------------------|---------------------|------------------------------------|---------------------------|------|--|
| Coil Code Letter | Coil Resistance | Suggested Source | Maximum Operate Volts at 25C | Release Voltage at 25C | | |
| Letter | at 25C (Ohms) | Volts† | | Max | Min | |
| A | 22 ± 10% | 3.9- 5.9 | 2.7 | 1.4 | 0.29 | |
| B | 34 ± 10% | 4.8- 7.4 | 3.3 | 1.7 | 0.36 | |
| C | 53 ± 10% | 6.2- 9.2 | 4.2 | 2.2 | 0.46 | |
| D | 92 ± 10% | 8.0-12.0 | 5.4 | 2.8 | 0.60 | |
| E | 146 ± 10% | 10.2-15.0 | 6.9 | 3.6 | 0.76 | |
| F | 215 ± 10% | 12.3-18.5 | 8.3 | 4.3 | 0.92 | |
| H | 342 ± 10% | 15.4-23.0 | 10.4 | 5.4 | 1.16 | |
| K | 552 ± 10% | 20.0-29.5 | 13.5 | 7.0 | 1.50 | |
| L | 814 ± 10% | 25.0–36.0 | 16.9 | 8.8 | 1.88 | |
| M | 1180 ± 10% | 30.0–43.0 | 20.5 | 10.6 | 2.28 | |
| N | 1278 ± 15% | 31.0–41.5 | 21.3 | 11.0 | 2.36 | |
| P | 1800 ± 15% | 38.0–49.0 | 25.8 | 13.3 | 2.86 | |
| R | 2530 ± 15% | 43.0-58.5 | 29.0 | 15.0 | 3.22 | |
| S | 2950 ± 15% | 50.0-63.0 | 34.0 | 17.5 | 3.77 | |
| T | 5000 ± 20% | 62.0-75.0 | 41.8 | 21.6 | 4.64 | |
| V | 5170 ± 20% | 68.0-76.0 | 46.0 | 25.4 | 5.12 | |

Coil Table (All Values DC)* Type 3SAC 200 mW Sensitivity: (Code 2)

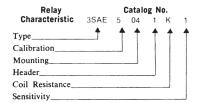
| | Current Calibrated, CODE: 6 | | | | | |
|------------------------|-------------------------------------|--|--|--------------------------------|------|--|
| Coil Code Letter | Coil Resistance at 25C (Ohms) | Maximum Operate Current at 25C (mA) | Maximum Continuous Current at 125C (mA) | Release Current at 25C (mA) | | |
| | | | | Max | Min | |
| Α | 184 ± 10% | 32.0 | 65.0 | 16.5 | 3.53 | |
| В | $292 \pm 10\%$ | 25.6 | 51.5 | 13.3 | 2.84 | |
| С | 430 ± 10% | 20.8 | 42.5 | 10.8 | 2.31 | |
| D | 684 ± 10% | 16.4 | 33.5 | 8.5 | 1.80 | |
| Ε | 1104 ± 10% | 13.2 | 26.5 | 6.9 | 1.46 | |
| F | $1628 \pm 10\%$ | 11.2 | 21.7 | 5.8 | 1.24 | |
| н | $2360 \pm 15\%$ | 9.4 | 16.8 | 4.9 | 1.04 | |
| к | $2556 \pm 15\%$ | 9.0 | 16.2 | 4.7 | 0.99 | |
| L | 3600 ± 15% | 7.7 | 13.5 | 4.1 | 0.86 | |
| М | $5060 \pm 15\%$ | 6.2 | 11.5 | 3.3 | 0.69 | |
| N | 5900 ± 15% | 6.2 | 10.5 | 3.3 | 0.71 | |
| P | 10000 ± 20% | 4.5 | 7.5 | 2.4 | 0.50 | |
| R | 10340 ± 20% | 4.8 | 7.4 | 2.5 | 0.54 | |

^{*}Values listed are factory test and inspection values. User should allow for meter variations.

Ordering Instructions

Example: The relay selected in this example is a 2PDT crystal-can relay, voltage calibrated, two-hole side bracket mounting solder hook header, 552 ohms coil resistance, and 330 mW sensitivity. By choos-

ing the proper code for each of these relay characteristics, the catalog number is identified as 3SAE5041K1. The letter R following sensitivity code indicates relay received 5000 operation miss-test. Ex. 3SAE5041K1R.



 $[\]ensuremath{\dagger}\xspace$ Applicable over the operating temperature range in circulating air.



Double Pole, Electrically Held, 2 Amps and Less (Continued)

Mounting Forms (3SAC, 3SAE)

(Vibration note with each form is acceleration from 55 to 2000 Hz)

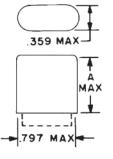
All dimensions in inches

| TOLERANCES (unless otherwise specified) | | | |
|---|--------|--|--|
| Hundredths | ±0.020 | | |
| Thousandths | ±0.005 | | |

No Mount

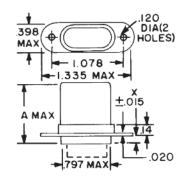
| Mounting Code | A Dim. (Max) | Vibra- tion* | Relay Type |
|------------------|-----------------|-----------------|---------------|
| 00 | 0.875 | 20g | 3SAE |
| 00 | 1.187 | 15g | 3SAC |

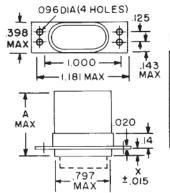
Assumes relay securely held by potting or other means.



Flange Mount, 2 in-line holes

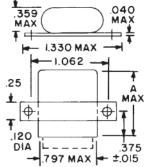
| Mount- ing Code | A Dim. (Max) | X Dim. | Vibra- tion | Relay Type |
|-----------------------|-----------------|-----------|----------------|---------------|
| 13 | 0.875 | 0.125 | 15g | 3SAE |
| 13 | 1.187 | 0.125 | 10g | 3SAC |
| 14 | 0.875 | 0.375 | 20g | 3SAE |
| 14 | 1.187 | 0.455 | 15g | 3SAC |





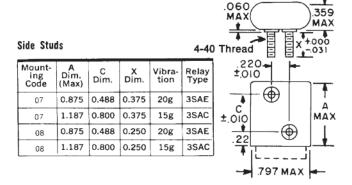
Four-hole Flange

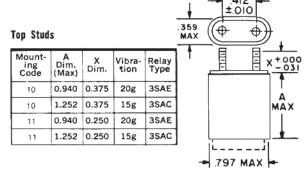
| Mount- ing Code | A Dim. (Max) | X Dim. | Vibra- tion | Relay Type |
|-----------------------|--------------------|-----------|----------------|---------------|
| 01 | 0.875 | 0.125 | 15g | 3SAE |
| 01 | 1.187 | 0.125 | 10g | 3SAC |
| 02 | 0.875 | 0.375 | 20g | 3SAE |
| 02 | 1.187 | 0.455 | 15g | 3SAC |



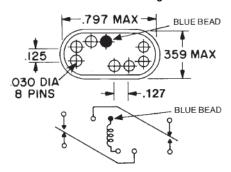
Two-hole Side Bracket

| Mounting Code | A Dim. (Max) | Vibra- tion | Relay Type |
|------------------|-----------------|----------------|---------------|
| 04 | 0.875 | 20g | 3SAE |
| 04 | 1.187 | 15g | 3SAC |



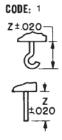


Header and Connection Diagrams



Header Types

| Туре | Z Dim. | Header Code |
|-----------------------------------|--------|----------------|
| Solder hook | 0.19 | 2 |
| Straight pin (socket or PCB type) | 0.19 | 4 |
| Straight pin | 2.99 | 8 |



CODES: 4, 8

www.te.com